Section 7: Family Financial Circumstances

This question asks you to tell us who contributed to your family's income in 2022. Your family income may come from:

- Employment
- Social Welfare
- Pensions
- Rental Property
- Farming

7.1 Who contributed to your family's income in 2022?

Fill in section 7 with your parent(s)/guardian(s). Entering inaccurate information in this section will affect the outcome of your HEAR Application.

Tick who contributed financially to your family's income in 2022. If your parent(s)/guardian(s) are separated/divorced only fill in the income of the parent that you live with most of the time.

| Section 7. Family Financial Circumstances | | | | |
|--|--|--|--|--|
| Please note this section relates to the year 2022 only. Click here for help. | | | | |
| Warning: Complete Section 7 with your parents or guardians. Entering incorrect information or failure to answer all questions in this section will affect the assessment of your HEAR application. | | | | |
| Select who contributes to your family's income. Mother Father Guardian 1 Guardian 2 | | | | |
| Enter your Mother's Full Name: | | | | |
| Enter your Father's Full Name: | | | | |
| (click to save your details and continue on to complete the form) Save | | | | |

7.2 Family financial circumstances

Please list all sources of income your parent(s)/guardian(s) received in 2022 excluding child benefit. You must tick yes or no to all types of income.

| Type of Income | Mother/ Guardian 1 | Father/ Guardian 2 | Document Required |
|--|-----------------------|-----------------------|--|
| Was your parent/guardian in paid employment in 2022 on a full, part time or temporary basis? | Yes No | Yes No | Statement of Liability for 2022 from Revenue Commissioners. See Page 19 |
| Was your parent/guardian self-employed, engaged in farming, or receiving rent from rental properties in 2022? | Yes No | Yes No | Self-Assessment - Chapter 4 for 2022 from Revenue Commissioners or Tax Exemption Letter. See Page 19 |
| Did your parent/guardian receive any social welfare payments in 2022 other than child benefit? | Yes No | Yes No | Department of Social Protection (DSP) Form or DSP Statement for 2022. See Page 23 |
| Did your parent/guardian receive any lump sum payments in 2022 from his/her former employer as a result of being made redundant? | Yes No | Yes No | Form RP50 Notification of Redundancy OR Letter from Employer See Page 24 |
| Was your parent/guardian retired in 2022? | Yes No | Yes No | Retirement Lump Sum Letter from Employer (Page 24) and/or Statement of Liability for 2022/ Self-Assessment – Chapter 4 for 2022 and/or Department of Social Protection (DSP) Form or DSP Statement for 2022. (Page 23) |

Supporting Document Section

Supporting Document Checklist

You can use the table on page 17 to work out what types of documents you need to supply.

Review each question and answer Yes/No to each. Where you answer Yes, check the "Document Required" column. This tells you what documents you must send to the CAO by 15 March 2024.

If you have indicated income from both parents you must submit documents detailing both their incomes. HEAR requires evidence of a full year's income for 2022 (i.e. 52 weeks).

How to request supporting documents from the Revenue Commissioners.

If your parent(s)/guardian(s) received income from employment, self-employment, land, farming or rent from rental properties:

- You must submit your parent(s)/guardian(s) Statement of Liability or a Self-Assessment – Chapter 4 for 2022.
- If they are exempt from paying tax provide a tax exemption letter from Revenue.
- Supply documents for both parent(s)/guardian(s). If they are jointly assessed one document is sufficient.
- Submit both pages of a Statement of Liability including front and back. If only one page is submitted, it cannot be assessed.
- In all cases where you are submitting a Self-Assessment Chapter 4 or Notice of Assessment all pages are required.

What is a Statement of Liability?

A Statement of Liability is the new name for the Revenue statement that was previously called a P21. A Statement of Liability is a statement of total income, tax credit and tax paid for a particular tax year for people in paid employment who pay all of their income tax under PAYE (Pay As You Earn). You do not automatically receive a Statement of Liability from Revenue; you must request this document. **Your Employment Detail Summary will not be accepted.**

Request your Statement of Liability online at www.revenue.ie.

How do I request a Statement of Liability for 2022?

The quickest and easiest way for your parent(s)/guardian(s) to get their Statement of Liability is by clicking on the myAccount link on the Revenue website at www. revenue.ie. There is a simple registration process and a PIN will be issued by post in 5-8 working days. Your parent/guardian should log in using this PIN and request the Statement of Liability. If your parent(s)/guardian(s) have chosen to receive correspondence electronically, the Statement of Liability will be available by clicking on the My Documents tab, otherwise the Statement of Liability will be posted to them.

Your parent(s)/guardian(s) may also request a Statement of Liability by submitting a paper Income Tax Return.

What is a Self-Assessment - Chapter 4?

A Self-Assessment – Chapter 4 is a statement of total income or profits, tax chargeable and tax paid for a particular tax year for people who are: self-employed, directors, and/or receiving income of any kind where some or all of the tax cannot be collected under the PAYE system. Do not submit Form 11 as this is not a required document and will not be accepted.

How do I request a Self-Assessment – Chapter 4 for 2022?

A Self-Assessment – Chapter 4 will be in your parent(s)/guardian(s) Revenue On-Line Service (ROS) inbox after they have completed their return and self-assessment for 2022.

What if parent(s)/guardian(s) cannot get a Self-Assessment – Chapter 4 document?

A Notice of Assessment – Chapter 4 will be issued by Revenue to parent(s)/ guardian(s) who file a paper tax return to Revenue and who do not complete a self-assessment on that return. The majority of self-employed Revenue customers receive a Self-Assessment – Chapter 4.

What if my parent(s)/guardian(s) have a 'Notice of Amended Assessment (Chapter 4)' or 'Notice of Amended Assessment (Chapter 5) for 2022'?

If your parent(s)/guardian(s) have a 'Notice of Amended Assessment - Chapter 4' or 'Notice of Amended Assessment - Chapter 5 for 2022' from Revenue you should send this document to the CAO. Where a Notice of Amended Assessment - Chapter 4 or Notice of Amended Assessment - Chapter 5 for 2022 is received HEAR will not require a Self-Assessment - Chapter 4 or Notice of Assessment - Chapter 4.

How long will it take for Revenue to issue a Statement of Liability or Self-Assessment– Chapter 4?

It is essential that you apply for a Statement of Liability early. Statement of Liabilities can take several weeks to issue. If your parent(s)/guardian(s) do not have a Self-Assessment – Chapter 4 (or a Notice of Assessment) for 2022 they need to complete their Tax Return and Self-Assessment for 2022 on ROS as soon as possible.

If one parent/guardian was PAYE and one parent/guardian was self-employed what document do I submit?

 A Self-Assessment – Chapter 4 for 2022 if parent(s)/guardian(s) are jointly assessed by Revenue.

OR

• A Statement of Liability for 2022 and a Self-Assessment – Chapter 4 for 2022 is required if parent(s)/guardian(s) are separately assessed by Revenue.

What if my parent(s)/guardian(s) earned income from outside the Republic of Ireland in 2022?


HEAR requests that you provide the Revenue equivalent of supporting documents for the tax year 1 January 2022 to 31 December 2022. See accesscollege.ie for details.

You can also contact a member of the HEAR team for further information. Contact details are listed on page ii.

What if my parent/guardian is self-employed and is also in receipt of a Social Welfare payment?

Submit a copy of a Self-Assessment – Chapter 4 for 2022, plus a Department of Social Protection form or statement for 2022 as outlined on page 23.

Please do not submit original documents. Documents will not be returned by CAO. Send good quality photocopies including front and back of all pages.



Sample Statement of Liability 2022



Sample Notice of Assessment (Chapter 4) for 2022



Sample Self-Assessment Letter Chapter 4 for 2022



Sample Notice of Amended Assessment (Chapter 5) for 2022


How do I complete the Department of Social Protection (DSP) form or statement?

If your parent(s)/guardian(s) received income from the DSP in the year ending 31 December 2022, you must provide the following four pieces of information from the DSP:

- The total amount of social welfare income received in 2022.
- The name of the person(s) receiving the payment.
- The name of the payment(s) received.
- The date the payment started and the date the payment stopped (if applicable).
 The DSP form is included at the back of this handbook or you can download it from your online HEAR Application.

Ask your parent(s)/guardian(s) to have the local DSP Office Complete, Sign and Stamp your DSP Form. Alternatively your parent(s)/guardian(s) can request a copy of their DSP payment statement online at www.welfare.ie.

You can submit the DSP form or a statement from DSP. Remember HEAR requires evidence of a full year's income for 2022 (i.e. 52 weeks). Some applicants, depending on their parent(s)'/guardian(s)' circumstances in 2022, may need to submit Revenue documents and/or evidence of other income as well as evidence of DSP income.



Important Instructions

- You can find your local Social Welfare Office at www.welfare.ie.
- If you misplace your form you can download it again from your online HEAR application or find it at www.accesscollege.ie. It is your responsibility to make sure all forms have been signed, stamped and completed with the correct information by the Department of Social Protection.


Lump Sum Redundancy/Retirement Payments

If your parent(s)/guardian(s) received any lump sum payments in 2022 from his/her former employer as a result of being made redundant or retiring from employment, you must submit:


All pages of Form RP50 Notification of Redundancy

OR

- A letter from your parent(s)'/guardian(s)' last employer or body administering pension showing:
 - Date employment ceased.
 - Gross amount of lump sum received in the year ending 31 December 2022.
 - Number of years in that employment.
 - Gross annual pension.







Sample Retirement Lump Sum Letter